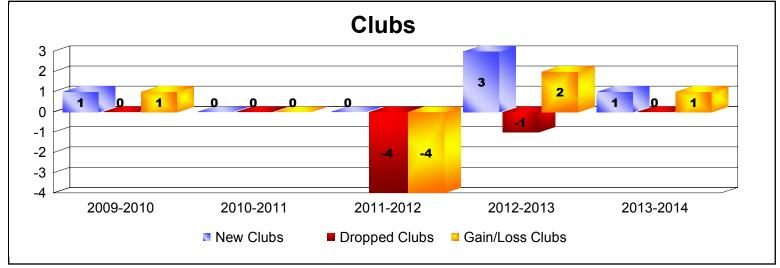
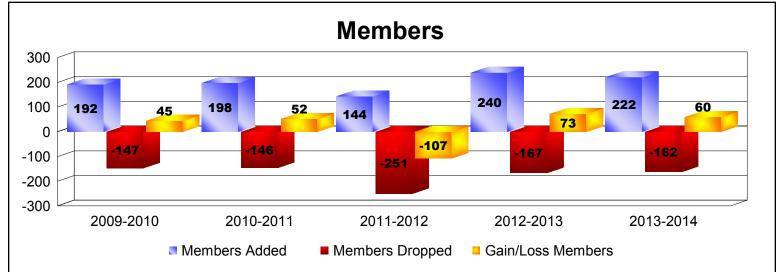
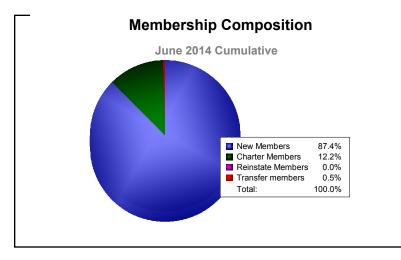
District LD 7

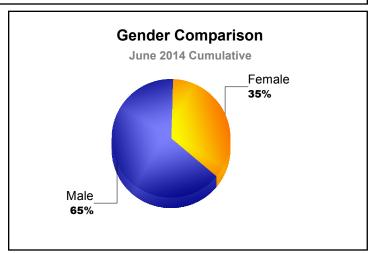
As of June 2014 Cumulative

Year	New Clubs	Dropped Clubs	Gain/ Loss Clubs	New Members	Charter Members	Reinstate Members	Transfer Members	Total Member Added	Total Members Dropped	Gain/ Loss Members
2009-2010	1	0	1	167	25	0	0	192	-147	45
2010-2011	0	0	0	190	0	3	5	198	-146	52
2011-2012	0	-4	-4	138	0	1	5	144	-251	-107
2012-2013	3	-1	2	165	70	3	2	240	-167	73
2013-2014	1	0	1	194	27	0	1	222	-162	60
Average	1	-1	0	171	24	1	3	199	-175	25









MBR0065 Page 1 of 1 9/2/2014 12:29:19PM